

S P E C F I L E

Product Number: ET-FMP20

Product Name : Media Processor

(Box-type)



ET-FMP20 **Media Processors**

Specifications

Main unit (Specifications subject to change without notice.)

Туре		Box-type			
Terminals	LAN	RJ-45 x 1 for network connection 10Base-T/100Base-TX, 1000Base-T, NDI® compatible			
	HDMI™ OUT 1/2/3/4	HDMI™ x 4 Audio signals: Linear PCM and sampling frequency: 44.1kHz/48kHz, 16-bit, 2 channels			
	Audio OUT	3.5 mm stereo mini-jack 0 V [rms] to 2.0 V [rms] (variable), output impedance 2.2 k Ω or lower			
Content compatible with streaming playback NDI®		Image compression method: High Bandwidth NDI®			
		Image resolution/frame rate: 1920 x 1080/60fps, 1920 x 1080/50fps			
		Audio signals: Linear PCM and sampling frequency: 44.1kHz/48kHz, 16-bit, 2 channels			
Max. video output resolution		3840 x 2160/60p ¹ x 1 or 1920 x 1080/60p x 4 ²			
Video format		H.264 3 , 8-bit, 3840 x 2160 pixels, 60p, YP $_8$ P $_R$ 4:2:0, 300 Mbps / H.265 4 , 8-bit, 4096 x 4096 pixels, 60p, YP $_8$ P $_R$ 4:2:0, 300 Mbps Color format: RGB Color depth: 8-bit			
Audio format		AAC-LC, 16-bit, stereo			
Storage		512 GB ⁵			
Operating system		Linux			
Power supply		AC 100V-240V 50Hz/60Hz			
Maximum power consumption		64 W			
Dimensions	Width	Approx. 210 mm [8 9/32 in]			
	Height	Approx. 44 mm [1 23/32 in] (Excluding feet)			
	Depth	Approx. 295 mm [11 5/8 in]			
Weight		Approx. 2.0 kg (4.41 lbs) (Excluding AC adapter and cord)			
Operating	Operating temperature	0-40 °C (32-104 °F)			
environment	Operating humidity	10-80 % (no condensation)			

- HDMI™ OUT 1 only, HDMI™ OUT 2/3/4 have a maximum resolution of 1920x1080/60p
 When four HDMI™ outputs are used simultaneously.
 Compatible profiles: Baseline, Main, High (4:2:0)
 Compatible profiles: Main (4:2:0)
 Approximately 30 GB of the total storage space is allocated for system usage and is unavailable to the user.

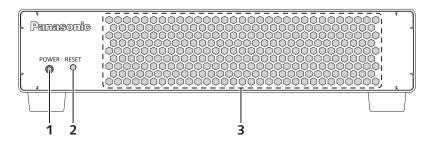
Optional Accessories

	-	
-	Rack Mounting Kit for 2	ET-PKFMJ2
	Rack Mounting Kit for 1	ET-PKF/W1

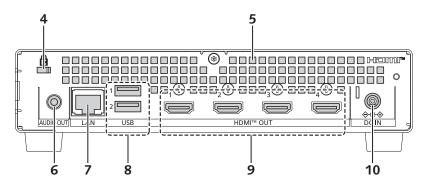
Media Processors ET-FMP20

Main body

■ Front



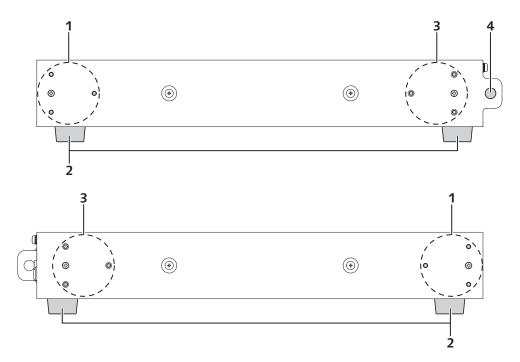
■ Rear



1	Power indicator <power> Indicates the status of the device.</power>	6	<audio out=""> terminal</audio> This terminal is for outputting audio signals.
2	RESET> button This button initializes the network settings. If you press and hold the button, the settings of [System] menu → [Network] page are initialized and the device restarts.	7	<lan> terminal</lan> This terminal is for connecting to a network.
3	Air intake vent	8	<us><usb> terminals</usb>These terminals are not used with this device.</us>
4	Security slot This security slot is compatible with Kensington security cables.	9	<hdmi<sup>™ OUT 1> terminal / <hdmi<sup>™ OUT 2> terminal / <hdmi<sup>™ OUT 3> terminal / <hdmi<sup>™ OUT 4> terminal These terminals are for outputting HDMI signals.</hdmi<sup></hdmi<sup></hdmi<sup></hdmi<sup>
5	Air exhaust vent	10	CONTICUTE CONTICUTE CO

Media Processors ET-FMP20

■ Sides



1	Rack mount bracket attachment position Use these three screw holes to mount the device to a rack. Also use them to connect two devices horizontally.	3	Connection angle bracket attachment position Use these three screw holes to connect two devices horizontally.
2	Rubber feet Rubber feet are removable.		Wire attachment hole This hole is for attaching a commercially available drop prevention wire. You can also connect a theft prevention wire, padlock, etc.

Attention

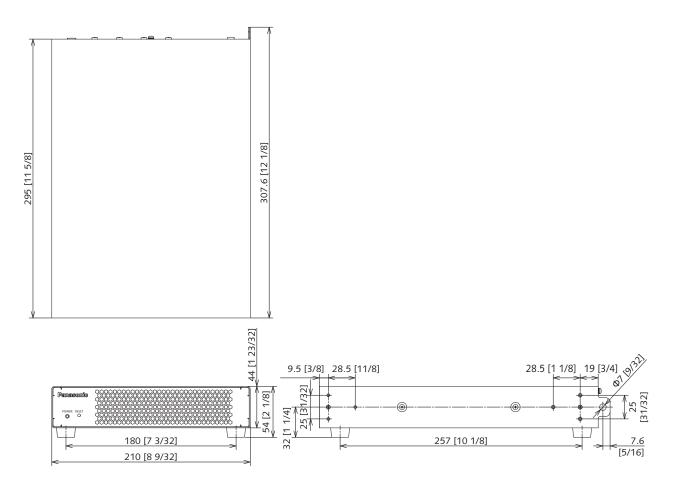
• The LAN cable connected directly to this device must be indoors only.

Media Processors

ET-FMP20


Dimensions

unit : mm [inch] NOTE: This illustration is not drawn to scale.



Media Processors ET-FMP20

■ When the Rack Mounting Kit (model no.: ET-PKFMJ1) is attached



■ When the Rack Mounting Kit (model no.: ET-PKFMJ2) is attached

